# **EXPLORE!**

Classic Antarctica - M/V Ushuaia 10 days



# Classic Antarctica - M/V Ushuaia

The South Shetland Islands and Antarctic Peninsula form one of the most spectacular wilderness areas on Earth. A remarkable collection of wildlife lives in the shadow of snow-capped mountains and blue icebergs; penguins, whales and a rich diversity of birdlife await you an this exploratory journey into the Great White Continent.

# **Trip highlights**

Enjoy the freedom of being in the vast, ice - sculpted Antarctic wilderness

**Enjoy the views from the bridge or decks of your vessel**, **the ice** - strengthened Ushuaia

#### ACCOMMODATION GRADE:

#### Premium

Our premium accommodation is hand-picked and chosen for its character, location or local importance. These properties have excellent facilities and a higher level of comfort and service. They provide the perfect wind down after an active day.

#### **TRIPPACE:**

#### Relaxed

You can enjoy easy-going activities and experiences on these Relaxed pace tours, with opportunities to absorb the sights and immerse yourself in the local surroundings, but still come home feeling relaxed and refreshed.

## Itinerary

It ineraries on some departure dates may differ, please select the itinerary that you wish to explore.

### DAY 1-Ushuaia

Embark the \i M/V USHUAIA\iO in the afternoon and meet your expedition crew and lecture staff. After you have settled into your cabins, we sail along the famous Beagle Channel and the scenic Mackinlay Pass.

	Accommodation: M/V Ushuaia (or similar)
<b>!</b>	Premium Boat
	Single room available
101	Meals Provided: Dinner


### DAY 2 - Crossing the Drake Passage

Named after the renowned explorer, Sir Francis Drake, who sailed these waters in 1578, the Drake Passage also marks the Antarctic Convergence, a biological barrier where cold polar water sinks beneath the warmer northern waters. This creates a great upwelling of nutrients, which sustains the biodiversity of this region.



### DAY 3 - Crossing the Drake Passage

The Drake Passage also marks the northern limit of many Antarctic seabirds. As we sail cross the passage, our lecturers will be out with you on deck to help you spot the amazing variety of seabirds found in these parts, including many albatrosses which follow in our wake. The M/V \i USHUAIA'\i0 s open bridge policy allows you to join our officers on the bridge and learn about navigation, watch for whales, and enjoy the view. A full program of lectures will be offered as well.



### DAY 4 - Antarctic Peninsula and the South Shetland Islands

The first sightings of icebergs and snow-capped mountains indicate that we have reached the South Shetland Islands, a group of twenty islands and islets first sighted in February 1819 by Capt. William Smith of the brig Williams. With favourable conditions in the Drake Passage, our lecturers and naturalists will accompany you ashore today as you experience your first encounter with the penguins and seals. The South Shetland Islands are a haven for wildlife;- vast penguin rookeries, beaches ruled by Antarctic fur seals and Southern elephant seals, make every day spent in this amazing island group unforgettable. Sailing through the narrow passage into the flooded caldera of Deception Island is truly amazing.



Meals Provided: Breakfast, Lunch & Dinner

### DAY 5 - Antarctic Peninsula and the South Shetland Islands

King George Island, the largest of the South Shetland Islands, features colonies of nesting Adélie and Chinstrap Penguins, Kelp Gulls, Blue-eyed Cormorants, Antarctic Terns and Southern Giant Petrels and is also home to scientific bases of many different countries. Macaroni, Chinstrap and Gentoo Penguins, as well as elephant seals await you at Livingston Island, where we also hope to make a landing.



Accommodation: M/V Ushuaia (or similar)



Premium Boat

Single room available

**!O**# Meals Provided: Breakfast, Lunch & Dinner

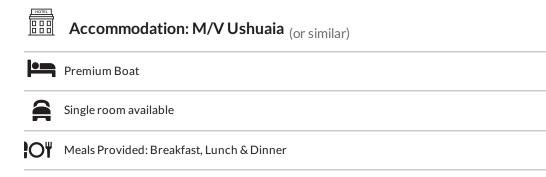
### DAY 6 - Antarctic Peninsula

The Peninsula's remarkable history will provide you with the excitement experienced by the early explorers. You will have plenty of time to explore its amazing scenery, a pristine wilderness of snow, ice, mountains and waterways and an incredible variety of wildlife. Apart from penguins and seabirds, you are very likely to see Weddell, crabeater and leopard seals as well as Minke, killer (orca) and humpback whales at close range.



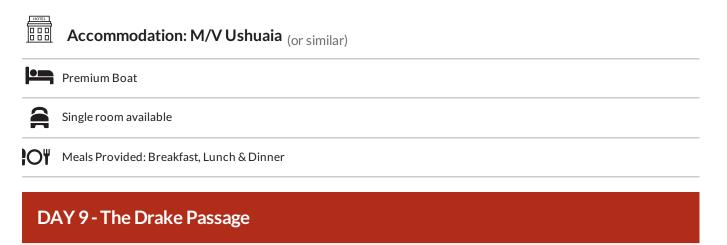
### DAY 7 - Antarctic Peninsula

We hope to navigate some of the most beautiful waterways - depending on the ice conditions - the Gerlache Strait, the Neumayer Channel, and the Lemaire Channel. The latter, are narrow passages between towering rock faces and spectacular glaciers.

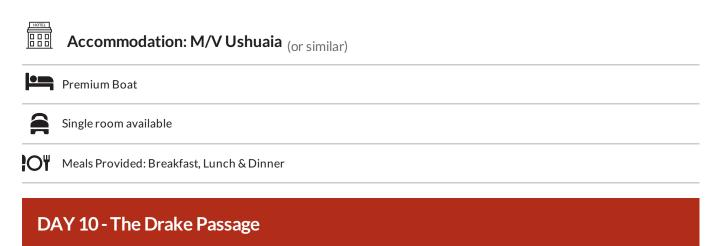


### DAY 8 - Antarctic Peninsula

We plan to make at least two landings per day and possible landing sites may include Paradise Bay - perhaps the most aptly named place in the world ! We will also attempt a landing on the continent proper. After negotiating the iceberg-strewn waters of the Antarctic Sound, we hope to visit the bustling Adélie Penguin (over 100,000 pairs breed here) and Blue-eyed Cormorant colonies on Paulet Island. The Nordenskjöld expedition built a stone survival hut here in 1903. Today its ruins have been taken over by nesting penguins. Further exploration may take you to Melchior Island, Cuverville Island, Portal Point and Neko Harbour.



We leave Antarctica and head north across the Drake Passage.



Join our lecturers and naturalists on deck, as we search for seabirds and whales and enjoy some final lectures. Take the chance to relax and reflect on the fascinating adventures of the past days on the way back to Ushuaia.



We arrive at the port of Ushuaia in the early morning and disembark the M/V \i USHUAIA \iO after breakfast.

Meals Provided: Breakfast

## **Polar information**

#### Ship information

Built for the US agency NOAA (National Oceanographic & Atmospheric Administration), the Ushuaia has been constantly modernised and refurbished whilst operating in Antarctica. The Ushuaia is an ice-strengthened small ship, accommodating just 88 passengers; making it a comfortable and steadfast choice. Knowledgeable staff will ensure you get the most out of your visit and there's an open bridge policy plus ample deck space for wildlife-viewing.

## What's included?



Included meals

Breakfast: 10 Lunch: 9 Dinner: 10



Transport MV Ushuaia Zodiac



Trip staff Expedition Crew Naturalist(s)



Accommodation 10 nights premium boat

# **Trip information**

### **Country information**

### Argentina Holidays & Tours

#### Climate

Argentina has a climate that ranges from subtropical in the north to cold in the temperate south. The Andes has erratic rainfall and flash floods from December to May. From June to September spring like sunny days temper the cold nights.

#### Time difference to GMT

-3

#### Plugs

3 Pin Flat

#### Religion

Predominantly Roman Catholic.

#### Language

Spanish is the main language throughout this region, along with a number of indigenous dialects, of

### **Budgeting and packing**

### Clothing

Dress on board is informal. Pack comfortable, casual clothing for all activities. Wind and waterproof outer layers are essential, and themost important piece of clothing you will bring is a parka. Beware of tight clothing that leaves no room for trapped air, which is an excellent insulator. Wool, silk and some of the new synthetic fibres, like polar fleece, retain heat better than cotton. Parkas You should look for a lightweight, roomy, wind and water-resistant parka with some insulation. Bright colors are more visible - and thus safer - in polar environments. Gloves Keeping your hands warm and dry can be a challenge. Thin polypropylene gloves can be worn underneath warm outergloves. This allows you some protection from the cold when removing your gloves to operate your camera etc. We strongly recommend that you bring more than one pair of gloves, in case one gets wet (or lost). Hat/Cap Warm, woollen hat/cap to protect your ears, as well as a scarf, neck gaiter or other face protection, such as a balaclava. Trousers Water-resistant trousers of coated nylon or, even better, Gore-Tex® are essential for your comfort. They can be worn over your regular clothes to keep you warm and dry. We suggest that you purchase trousers a few sizes larger than you normally wear as you will be wearing them over other clothing. Gore-Tex® or similar fabrics are excellent for keeping out wind and water without trapping excess heat. Rain gear and Gore-Tex® products can be found in any outdoor sport clothing store. In addition to your waterproof trousers, warm ski pants are suggested if you have them. Warm trousers such as jeans, corduroys etc are also good. Socks Warm wool socks worn over a thin pair of silk, polypropylene socks should provide enough warmth and insulation for your feet. Bring several pairs of socks, since you will inevitably get your feet wet. Outer Clothing Woollen, knit or cotton sweaters/tops, polar fleece tops (medium weight), several cotton turtlenecks and T-shirts for layering on and off the ship. Underclothing Thermal underwear is highly recommended as it will keep you warm without adding bulk. Most polar travellers prefer a lightweight version.

### Footwear

Complimentary waterproof boots will be supplied on-board. However, if you have extra small or large feet, you are advised to bring your own. Also ensure you take good walking boots and trainers for relaxing.

### Luggage

15Kg

### Luggage: On tour

One main piece of baggage and daypack. Remember you are expected to carry your own luggage so don't overload yourself. Please note that a 15kgs luggage weight limit is sporadically enforced on the internal flight to Ushuaia, occasionally charges may be levied against passengers taking luggage in excess of 15kgs.

### Equipment

Sunglasses and sun cream Personal toiletries A refillable water bottle Books/reading material Camera and memory cards (and something to protect the camera when out in the elements) Seasickness remedy Walking poles Personal First Aid Some cabins are equipped with a hairdryer. Hairdryers can also be borrowed from the Hotel Manager on the ship. The electrical supply on board the Ushuaia is 110 volts, 60 hertz. Cabins are fitted with multi-type sockets suitable for several international plugs (not British. It's advisable to take a multi-way international adaptor with you; only limited can be borrowed onboard.

### Tipping

#### Local crew

Tipping is collected at the end of the voyage and is divided among the crew. You will receive detailed guidelines aboard. Tipping is a very personal matter and the amount you wish to give is at your discretion, but as a generally guideline, we suggest US\$15 per person per day.

#### International Departure Taxes

Airport Departure Tax - USD \$5.00 from Ushuaia, USD \$18.00 from Buenos Aires

#### **Country Information**

### Argentina Holidays & Tours

#### Food and drink

The costs for meals may vary depending upon location, type of restaurant and number of courses eaten and so the prices given are an average guide. Local restaurants located off the beaten track may be less expensive, whereas an upmarket restaurant located in the centre of a major city may charge more.

Lunch price £10

Dinner price £17

Beer price £2

Water price £1.3

#### **Foreign Exchange**

Local currency Peso

#### **Recommended Currency For Exchange**

Carry all your funds in US cash NOT Sterling or Travellers Cheques which are more difficult to exchange. We recommend to take a minimum of US\$400-\$500 of your total spending money in cash, in mixed denominations. Notes should be in good condition otherwise they might be difficult to exchange.

#### Where To Exchange

Your Tour Leader will advise you on arrival.

#### **ATM Availability**

Available in Buenos Aires. In Patagonia some cards with Chip and Pin do not work in the ATM machines. Always have some cash as back-up as they are not always reliable

#### Credit Card Acceptance

Credit cards are useful and can be used in some places, but may be subject to a 10% service charge

#### **Travellers Cheques**

Travellers Cheques can be awkward or expensive to change

### Transport, Accommodation & Meals

### **Transport Information**

MV Ushuaia, Zodiac

### **Ship description**

Built for the US agency NOAA (National Oceanographic & Atmospheric Administration), the Ushuaia has been constantly modernised and refurbished whilst operating in Antarctica. The Ushuaia is an ice-strengthened small ship, accommodating just 88 passengers; making it a comfortable and steadfast choice. Knowledgeable staff will ensure you get the most out of your visit and there's an open bridge policy plus ample deck space for wildlife-viewing.

### Cabins

Prices are based on outside facing, triple cabins on the lower deck. Triple cabins have three lower berths, with private facilities and have either a window or portholes. The MV Ushuaia has a number of different cabin categories, all with en-suite facilities, with two beds and a porthole (some suites have double beds.) Cabins are all outside facing and will either have portholes or windows. Most cabins are twin share, although there are two dedicated single cabins on board. We can also offer single occupancy on most cabin types, at a supplement cost. Call us for details on the cabin choice to fit your requirements.

### Ship dining

On-board the expedition ship all meals are included in the price of your expedition; an American-style and continental breakfast, buffet lunch and three-course dinner. The dining room accommodates all guests in one sitting and it's free seating. Vegetarians and some special dietary requirements can be accommodated with advance notice, please advise us at time of confirmation. Coffee and tea are provided free of charge. All other beverages, alcoholic and non-alcoholic, are not included and can be purchased in the bar.

### **Essential information**

### **FCO Advice**

We strongly recommend that you check your government's travel advisory for up-to-date information and advice about your destination: safety and security, entry requirements, health, local laws and customs. For UK Foreign and Commonwealth Office advice click here.

For more information from Explore about travel advice, click here

#### Under 18 immigration guidance

Please note that some countries require proof of parental consent when travelling overseas with under 18s. Please check requirements with the relevant embassy or consular office well in advance of travel if this applies to your party.

### **Essential Information**

Once your booking has been confirmed we guarantee the price will not increase, whatever the circumstances. Before booking please ensure you have read our important tour pricing information. Booking Conditions

### Visa Information

All visa information is subject to change. You should confirm all visa related issues with the relevant Embassy prior to departure. USA (If flights transit): you will need to apply for an ESTA if you are transiting the USA as you will have to disembark and clear immigration before re-boarding for the onward flight. Citizens of the UK, New Zealand, Australia, Canada and passport holders from several EU countries can enter the United States without a visa under the Visa Waiver Program (VWP) - where you apply for an ESTA (Electronic System for Travel Authorisation), which applies if you enter the country by sea or by air. This must be done on line - https://esta.cbp.dhs.gov no later than 72 hours prior to travel. Travellers who have not registered before their trip are likely be refused boarding. When completing an application for transit you should enter the words 'In Transit' with your final destination location in the address line You must have an electronic passport with a digital chip containing biometric information about the passport owner. UK passports which are biometric feature a small gold symbol (camera) at the bottom of the front cover. If you have visited Iraq, Syria, Iran or Sudan in the past five years or are dual nationals of these countries, you cannot travel under the Visa Waiver Programme. Instead you will need to apply for a visa from the nearest US Embassy or Consulate. If you are unable to provide a valid visa before boarding flights to the US, or entering via another method, you may not be permitted to travel. For further information please check out the US embassy website. Visa applications - http://london.usembassy.gov/niv/apply.html

If you do require assistance in obtaining a visa then you may consider applying through Explore's recommended visa service in the UK, Travcour. See www.travcour.com to download the relevant visa application for your trip, if applicable (UK citizens only), along with details of how to apply for your visa through Travcour. The Team at Travcour will be happy to answer specific questions relating to visa applications, please call them directly on 0208 5431846.

### **Booking conditions**

Before booking your Explore trip, please ensure that you read both our Essential Information and Booking Conditions.

### Transfers

Find out more about Trip Transfer Terms and Conditions before you book.

#### Booking a land only package with Explore

Customers who have chosen to book on the 'Land Only' arrangements of our tour, please ensure that you have checked your tour specific 'Joining Instructions' prior to booking your own travel arrangements. Your joining instructions can be found below in the dates and prices information.

You may also be eligible for the Free Explore Transfer.

#### Joining Tour Abroad

Customers booked on the 'Land Only' arrangements will now receive a Free Transfer, provided you arrive and depart on the tour only itinerary start and end dates. The transfers will be from the Explore designated airport or train station to the joining point of your tour, and then back from the ending point to the designated airport or train station. The exception to this rule is customers who are booked on a tour where the joining and ending point is at the designated airport or train station.

Free transfers are not available for Self-Guided, Tailormade or Tours for Churches customers.

If you are not eligible for the Free Transfer then you will need to make your own way through to the joining and ending point. On a majority of our tours Explore will be able to provide a private transfer at an additional cost. Please ask for a quote at the time of booking.

For more information regarding the Explore Free Transfer click here

### Insurance

It is a condition of booking with Explore that you have adequate valid travel insurance. It is your responsibility to arrange appropriate travel insurance and ensure you have read and understood the full terms and conditions of your travel insurance policy to ensure that you are covered for all activities you intend to undertake whilst on the tour, including all optional activities. Your Insurance Policy must fully cover you for medical expenses and emergency repatriation to your home country. Please ensure your policy includes medical emergency helicopter evacuation in the event of illness or injury and covers the entire duration of your holiday. If you are trekking at altitude please ensure that there is no upper altitude limit which may limit or exclude cover for your trip. Medical and repatriation insurance cover is not mandatory for UK residents who are travelling on trips within the United Kingdom.

Read more information about what travel insurance is required.

### **Flight information**

Explore offers a wide range of flexible flying options to make joining and leaving our trips easy. Read more about them here.

#### Flight Information

You are able to book this tour on a 'land only' basis or as a 'flight inclusive' package. Your flight inclusive package will be fully protected by the Civil Aviation Authority (CAA) ATOL protection scheme.

#### Booking a flight inclusive package with Explore

We have a good selection of flights not only from London but from many regional airports around the UK allowing us to compare fares between scheduled carriers as well as low cost and charter airlines. Our dedicated flights team will match the best flight options to your arrival and departure airport.

On our website we display a UK flight inclusive package guide price which is generally based on a London departure. To avoid paying supplements or to secure your preferred flight option, we recommend booking as early as possible, especially for peak travel dates.

### Argentina Holidays & Tours

#### Vaccinations

Nothing compulsory, we recommend protection against typhoid, tetanus, polio and hepatitis A. Please consult your travel clinic for the latest advice on Malaria, Dengue and Zika Virus. Please take preventative measures to avoid mosquito bites - these include mosquito repellent as well as long trousers and long sleeve shirts to cover up when necessary. Please note many countries in Central America, South America and the Caribbean require a yellow fever vaccination certificates if travelling from infected areas. A detailed list of these countries can be found on the NaTHNaC website - http://travelhealthpro.org.uk/countries. Also on the NaTHNaC site there is a list of Countries (and specific areas within a country) which are at risk of infection and a vaccination is therefore recommended.. The above is not an exhaustive list. Further information regarding vaccinations and travel health advice can be found by following the NHS and NaTHNaC links at http://www.explore.co.uk/Travelhealth/ and from your local healthcare provider.