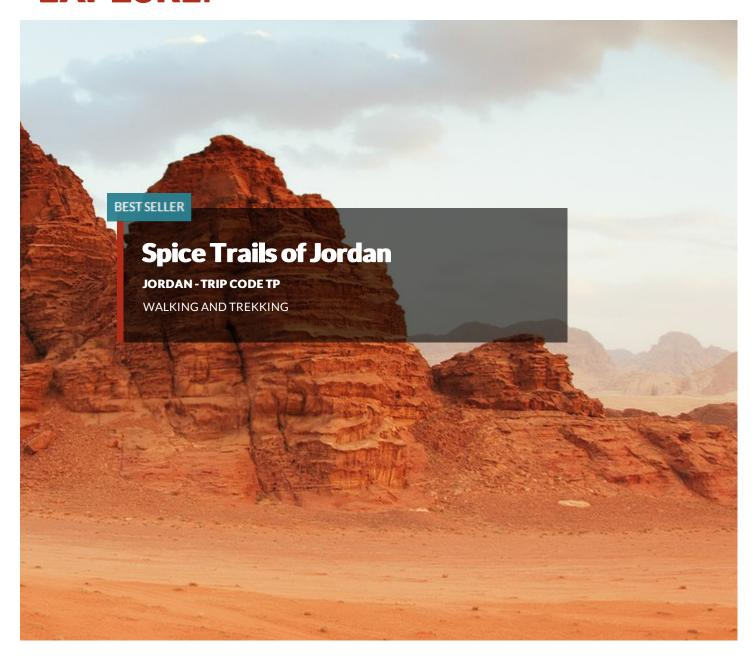
# **EXPLORE!**



# Why book this trip?

Explore some of the world's most magnificent historic and natural sites on foot. Retrace the steps of the ancient Nabateans along old spice trails, trek across wild plateaus to the rock-carved city of Petra and into the breathtaking canyons of Wadi Rum.

- Wadi Rum Walks through the majestic desert scenery staying in a private Bedouin camp
- Petra Two days to explore this spectacular 'Rose Red City', entering via the Monastery
- Dead Sea Float in the saline waters at the lowest point on Earth



INCLUDED MEALS Breakfast: 7 Lunch: 4 Dinner: 4



TRIP STAFF
Explore Tour
Leader
Cameleers
Camp Crew
Driver(s)
Local Guide(s)



TRANSPORT
Bus
4WD



ACCOMMODATION
2 nights simple
camping
3 nights
comfortable hotel
2 nights simple
tented camp



**WALKING GRADE:**Moderate



GROUP SIZ 10 - 16

# **Itinerary**

Itineraries on some departure dates may differ, please select the itinerary that you wish to explore.

# **DAY 1 - Join trip in Amman**

Arrive in Amman, the capital of Jordan, which is one of the oldest continuously inhabited cities in the world. Now home to almost half of the country's population, it is a fascinating city of contrasts, where the very ancient and the brand new collide.

There are no planned activities for today, so you can arrive into Amman at any time. If you would like to receive a complimentary transfer today, you'll need to arrive into Queen Alia International Airport (AMM), which is around 30 minutes' drive. Due to a majority of flights arriving in the late evening, your leader will meet you for the welcome meeting on the morning of day two. This evening you will find information including meeting times on the Explore hotel notice near reception.

If your flight arrives earlier in the day, you may wish to explore the streets and souks of downtown Amman independently.



ACCOMMODATION: Toledo Hotel (or similar)

**Grade: Comfortable Hotel** 



SINGLE ROOM AVAILABLE



SWIMMING POOL AVAILABLE



#### DAY 2 - Walking in Wadi Rum

From Amman we immediately head south on the Desert Highway to Wadi Rum. On arrival we load our bags into vehicles which sets off to deliver them to our nightstop. After a picnic lunch we walk through one of the most powerfully evocative places in the Middle East, to our campsite. The legend of Lawrence of Arabia and his Arab revolt lives strongly here and scenes from the famous film were shot here - deep in the fabulous purple-black and yellow mountains that rise from the sands of the desert. We walk to southern Wadi, where Lawrence of Arabia used to live, continuing to the highest point on this day the Seven Pillars Mountains (950m).

We generally arrive to the camp in the late afternoon as the hot desert sun starts to set, revealing an evening of incredibly clear skies studded with stars. The private camp is in the middle of Wadi umm Eshreen surrounded only by beautiful sand dunes and granite hills.

Today's six-and-a-half kilometre walk is expected to take around two hours, along a flat route with some walking on soft sand.



**ACCOMMODATION:** 

Muhammed Mutlak Wadi Rum Camp (or similar)

**Grade: Simple Tented Camp** 



MEALS PROVIDED: BREAKFAST, LUNCH & DINNER

#### **DAY 3 - Exploring Wadi Rum further on foot**

We spend the next day exploring the beautiful desert area of Wadi Rum. Starting from our desert camp, we walk in the footsteps of the early Nabatean traders. Spices, silks and perfumes were once carried along this same route. We will explore the northern side of Wadi Rum visiting the natural stone bridge, walk past sand dunes, follow camel foot prints and see inscriptions and graffiti on the weathered pink granite mountains. The desert is another world, inhabited by the Bedouin people for generations. After an unforgettable day's trekking through this remarkable desert scenery of sculpted sandstone canyons and pristine dunes, we return to our camp and enjoy another night under the star-studded sky.

Today's 17 kilometre circular walk is expected to take around seven hours. Walking on mainly soft sand ascending gradually with stops for tea and lunch in the shade.



**ACCOMMODATION:** 

Muhammed Mutlak Wadi Rum Camp (or similar)

**Grade: Simple Tented Camp** 



MEALS PROVIDED: BREAKFAST, LUNCH & DINNER

#### DAY 4 - Petra; walking in the Rose Red City

After breakfast there is an optional two hour camel ride through a landscape of sandstone canyons. Non-riders are welcome to walk with the riders - quite a moderate pace, given the speed at which camels walk - or transfer ahead by 4WD to the road. The walk out if the desert descends from Wadi Rum to Edom (red) Mountains, we see the largest sand dunes area and pass the remains of Nabtain inscriptions in Jabel Elmezeet from 3rd century BC.

Meeting our bus we drive northwards to Petra where our luggage is taken onto the campsite and we look forward to a day exploring this dazzling site on foot. We first enter via the twisting and colourful Siq gorge arriving at the famous Al-Khazneh (The Treasury). Continue through the heart of the ancient city climbing to the Royal Tomb and Roman Theatre before heading up to our basic campsite in the Wadi Shamassat. We have special permission from the Petra authorities to wild camp in this unique location.

This evening there is the option to return to Petra after dinner, for an enchanting tour of the old city by candlelight.

Today's 13 kilometre walk in Wadi Rum is expected to take around five hours, descending to Edom and ascending 270 metres to the campsite.



ACCOMMODATION: Little Petra Baidah Camp (or similar)

**Grade: Simple Camping** 



MEALS PROVIDED: BREAKFAST, LUNCH & DINNER

#### DAY 5 - A further day exploring Petra and its surroundings

Today we head back to Petra to walk up to one of Petra's greatest monuments, Ad-Deir (The Monastery), set high above the city and almost hidden in the mountains.

From our camp we trek across a wild and windswept plateau called Alzantour, overlooking the Wadi Araba to the ruins of Petra. Upon reaching the rim of Jabel Almatalah we are rewarded with a superb panorama over the mountains of Petra. From here we follow a trail along some spectacular ledges to arrive at the cliffs at the top of Petra where we enter via the Monastery (1,120m). This is the part of Petra which is visited the least and a unique and unforgettable vantage point offering excellent views out over the whole city. We walk down the steps from the Monastery and visit the church, Alhabes Castle, then to

the main tombs and the Nabatean Temple. The remainder of the day is free to explore the site at leisure. In the late afternoon our trek follows a different route along small paths called Wadi Alturkmanyah back to our campsite.

Today's 18 kilometre walk and guided tour is expected to take around seven hours, it is approximately a two hour walk to The Monastery.



ACCOMMODATION: Little Petra Baidah Camp (or similar)

**Grade: Simple Camping** 



MEALS PROVIDED: BREAKFAST, LUNCH & DINNER

#### DAY 6 - Hike to Little Petra; King's Highway to Kerak and Madaba

This morning we walk from the campsite to little Petra. The ruins of little Petra are approached from one end by the narrow canyon known as Siq Barid (the Cold Canyon). Inside the Little Petra valley the walls are lined with tombs and the remains of caves previously inhabited by the Nabateans.

After visiting the site we drive along the Desert Highway before joining one of the oldest trade routes in the world, the King's Highway, up to the impressive Crusader Castle of Kerak, imposingly sited on a hilltop. Kerak became famous in the time of the Crusades as one of a chain of fortresses in the Holy War against Islam. The castle was built in 1132 by Baldwin of Jerusalem, a Crusader king.

Later in the afternoon, we continue to the small, mainly Christian town of Madaba where we spend the night. Madaba is famous for its collection of extraordinary mosaics, including the Great Map of Palestine (6th century). Discovered in 1896, and only fragmentary, it contains a good picture of Jerusalem.

This morning's three kilometre walk is expected to take around 45 minutes along a flat route.



ACCOMMODATION:
Madaba 1880 Hotel (or similar)

**Grade: Comfortable Hotel** 



SINGLE ROOM AVAILABLE



**MEALS PROVIDED: BREAKFAST** 

#### DAY 7 - Visiting Mount Nebo, the Dead Sea and Jerash

This morning we visit Jebel Neba, better known as Mount Nebo - the point from which Moses saw the Promised Land. From here we descend to the lowest place on earth, the shimmering Dead Sea. Surrounded by barren hills, this unique water body has an amazingly high salt content (33%) that means no animal life survives and that it is almost impossible to sink. The experience of floating naturally is unique and relaxing on the calm sea. There is also the opportunity for mud pack treatments, renowned for their precious mineral contents and their health and beauty benefits. We have access to the use of showers and washing facilities.

After a float we continue ancient Jerash. Located in the Gilead Hills, it is considered to be the best-preserved city of the Decapolis, a confederation of ten Roman cities. One of the highlights of the Middle East, a triple arch gateway gives way to colonnaded streets, theatres, temples and baths. Particularly striking is the elegant forum - a fitting place to reflect on our exploration of this wonderful desert kingdom before we return to Amman. There may be time this afternoon to visit a Hamman in Amman.



ACCOMMODATION: Toledo Hotel (or similar)

**Grade: Comfortable Hotel** 



SINGLE ROOM AVAILABLE



SWIMMING POOL AVAILABLE



**MEALS PROVIDED: BREAKFAST** 

#### **DAY 8 - Trip ends in Amman**

The trip ends after breakfast at our hotel in Amman.

There are no activities planned today, so you are free to depart from Amman at any time. If your flight is departing later in the day, luggage storage facilities are available at our hotel. If you would like to receive a complimentary airport transfer today, you need to depart from Queen Alia International Airport (AMM), a 30 minutes' drive from the hotel.



# **Trip information**

#### **Country information**

#### **Jordan**

#### Climate

During April to November days are generally sunny and hot without rain with temperatures around 32°C. In spring and autumn evenings can be cool and night temperatures can drop suddenly especially in the desert. Expect cold nights in winter (December to February) when temperatures can drop to around 0 degrees. Some rain should also be expected at this time of year.

Time difference to GMT	Plugs	Religion	Language
+2	2 Pin Round	Islam	Arabic

#### **Budgeting and packing**

# **Optional activities**

The following excursions and/or activities are usually available and may be arranged locally. Estimated costs are provided below for guidance only, are on a per person basis unless shown otherwise, and may depend on the number of participants. Prices quoted are correct as of the date these tour notes were originally issued but may change at any time due to currency fluctuations. Please note: These activities are booked and paid for direct with the supplier and do not form part of your Explore holiday contract.

Wadi Rum - Camel trek JD20.00 pp;

Petra - Petra by night JD17.00 pp; Plus return transfer from the camp to Petra welcome centre, from JD20 for a car of upto 3 people sharing, (price depends on size of vehicle and number of people).

# **Clothing**

Bring light and comfortable clothing that can be layered according to the temperature. The weather conditions can be changeable, and it can become cool, especially at night and early mornings can be very cold when camping in the desert so bring warmer layers. Tops made from wicking materials which keep you drier and warmer are recommended as a base layer, and walking trousers are preferable to trousers of heavier material such as jeans. A waterproof jacket is essential at all times in case of rain and wind.

Women are advised not to wear shorts or dresses that are too revealing as this can attract unwelcome attention in the streets of Muslim towns - loose fitting trousers are ideal. Women should also cover their head and shoulders when entering a mosque and men should wear long trousers.

-Breathable wind and waterproof jacket

- -T-shirts
- -Long sleeved tops
- -Sunhat
- -Long trousers
- -Warm sleepwear
- -Shorts (if you prefer to walk in them)
- -Swimwear and towel
- -Midlayer Fleece/pullover
- -Socks (liner and thicker pair)
- -Insulated jacket
- -Scarf

### **Footwear**

We recommend you bring lightweight walking boots with ankle support, make sure that your boots are worn-in and comfortable before the start of the trip. Also trainers or sandals for relaxing and general wear.

We suggest that on international flights you either carry your walking boots in your hand luggage or wear them - should your luggage be lost or delayed, your own boots are the one thing that will be irreplaceable.

# Luggage

20kg

# Luggage: On tour

Bring one main piece of luggage and a 20-30 litre day sack is recommended. You will need to carry what you need for the day which may include a raincoat, jumper, camera, sun-cream, water and picnic lunch. On hot days you will carry fewer clothes but more drinking water. You will be carrying only your day bag during the walks and main luggage shall be transported between accommodations by car.

# **Equipment**

- -Sunglasses
- -Sun cream
- -Head Torch / Small Torch (with spare batteries and bulb)
- -Camera
- -Walking poles (if you usually use them)
- -Personal toiletries (including anti-bacterial hand sanitiser and/or wash)
- -Personal first aid kit On each walk a first aid kit is carried but you should have your own blister kit, supply of plasters, aspirin and other essentials.
- -Insect repellent
- -Small waterproof dry bag (for items such as your mobile phone)
- -Reusable water bottle (minimum 1 litre) Get 15% discount on a Water-to-Go bottle www.explore.co.uk/about-us/responsible-travel/water-to-go-discount-with-explore
- -Sleeping bag liner (fleece will add warmth)
- -Pillow case

# **Tipping**

### **Explore leader**

Tipping isn't compulsory, and we work hard to ensure that our leaders all receive a fair wage. However, you might want to recognise a leader that's done a great job or really added to your trip by giving them a tip. We're often asked about the recommended amount. It's a tricky one, and down to personal preference, but we'd recommend between £15 to £20 per person per week as a guideline.

#### Local crew

Although entirely voluntary, tipping is a recognized part of life in this region of the world. Some local staff will look to members of the group for personal recognition of particular services provided. In order to make things easier for you, your leader may organise a group's tips kitty for included activities and meals and if this is the case, they will account for it throughout the tour.

Accordingly, you should allow JD28.00 (Jordanian Dinar) per person for group tipping.

#### **International Departure Taxes**

The Jordanian government levies on all travellers a departure tax of JD8.00 per person. For travellers departing by air this is usually included in the taxes on the airline ticket and thus nothing will be collected from you at the point of departure. For those travellers departing by land, this will be collected by the immigration authorities at the port of departure from Jordan.

#### Jordan

#### Food and drink

The costs for meals may vary depending upon location, type of restaurant and number of courses eaten and so the prices given are an average guide. Local restaurants located off the beaten track may be less expensive, whereas an upmarket restaurant located in the centre of a major city may charge more.

Lunch price	Dinner price	Beer price	Water price
£10	£15	£4	£1.5

#### Foreign Exchange

#### Local currency

Jordanian Dinar

#### Recommended Currency For Exchange

Sterling and US\$ are widely exchangeable though exchange rates tend to favour the US\$. It is worth taking some money in cash. You may be able to order Dinars from your bank although the rate will usually be lower than purchasing currency in country.

#### Where To Exchange

Banks or 'Forex' offices in main towns/cities.

#### **ATM Availability**

ATMs are widely available, but do not always work.

#### **Credit Card Acceptance**

In hotels and some larger shops/restaurants.

#### **Travellers Cheques**

Travellers Cheques, although still the safest way of carrying money, are difficult to cash in Jordan. There are high commission charges on Travellers Cheques on a per cheque basis so if using them we suggest you take high denomination cheques. Proof of purchase may be necessary for encashment of Travellers Cheques.

#### **Transport, Accommodation & Meals**

# **Transport Information**

Bus, 4WD

#### **Accommodation notes**

The camping during your trip is in traditional Bedouin style goat hair tents, which provide the best protection against typical desert extremes of hot and cold weather. It is communal camping and the sleeping tent is laid out with rugs, mattresses, pillows and sleeping bags. There is a separate dinning tent and filtered water is provided daily in large jerry cans, which can be drank and heated in the morning and evening for washing. There is also bottled mineral water available to buy.

The Wadi Rum camp is a private camp located deep in the desert, there are toilets and hot water available for washing. We have special permission to wild camp at Little Petra and due to the restrictions here we are not permitted to have any permanent fixed structures or facilities, there are no showers but a portable toilet. This campsite is within walking distance of the Petra archaeological sites. This is basic camping but a wonderful chance to experience life in a Bedouin style tent with some of the most amazing backdrops to your nights' sleep.

Please note that some hotel swimming pools in Jordan may operate separate timetables for men and women.

#### **Essential Information**

#### **FCO Advice**

We strongly recommend that you check your government's travel advisory for up-to-date information and advice about your destination: safety and security, entry requirements, health, local laws and customs. For UK Foreign and Commonwealth Office advice click here.

For more information from Explore about travel advice, click here

#### Under 18 immigration guidance

Please note that some countries require proof of parental consent when travelling overseas with under 18s. Please check requirements with the relevant embassy or consular office well in advance of travel if this applies to your party.

#### **Price Guarantee**

Once your booking has been confirmed we guarantee the price will not increase, whatever the circumstances. Before booking please ensure you have read our important tour pricing information. Booking Conditions

# **Visa and Passport Information**

Jordan: The Jordanian government have announced that from 01 June 2015, all visa fees will be waivered for tourists of British, American, Australian, New Zealand and Canadian nationalities on arrival at an international Jordanian airport. There are however, certain conditions that each tourist of these nationalities must meet in order to gain the free visa. Most of these are already met by Explore trips; however flight information, passport details and arrival date into Jordan all have an effect on qualifying for the free visa. Please see below for the category that is applicable to your flight arrangements:

The following information relates to the above nationalities travelling on flights to Jordan arranged by Explore arriving on the first day of the tour: In order to qualify for the free visa, the above nationalities must advise their passport details at least 14 days prior to your departure date to Explore and must be met by a representative who will assist with the visa process, this is already arranged by Explore as part of the transfer arrangements from the airport to the start of the tour.

The following information relates to the above nationalities with Land Only arrangements arriving on the first day of the tour: In order to qualify for the free visa, these tourists must advise their passport details at least 14 days prior to your departure date to Explore and must be met by a representative who will assist with the visa process. Land Only customers of the above nationalities arranging their own flights to arrive in Jordan on the first day of the tour must advise their full flight details to Explore at least 7 days prior to your departure date. We will then arrange for the representative to meet you as part of the transfer arrangements from the airport to the start of the tour.

The following information relates to the above nationalities arriving in Jordan prior or after the first day of the tour: In order to qualify for the free visa, tourists of the above nationalities must advise their passport details at least 14 days prior to your departure date to Explore and must be met by a representative who will assist with the visa process. To qualify for the free visa, you must contact Explore at least 7 days prior to your departure date to arrange and purchase a private transfer. We will then arrange for the representative to meet you as part of the transfer arrangements.

Please Note: For all tourists of the above nationalities that do not advise their passport details and for all above nationalities that arrange their own travel arrangements and do not advise their flight details to Explore within the above specified timelines, the Jordanian visa fee of JD40.00 (approximately £45) will be applicable. This must be paid on arrival at an international Jordanian airport in order for individuals to gain a visa to enter the country.

All other nationalities should consult the relevant consulate to determine if they are applicable for the above free visa on arrival or must gain a visa prior to departure.

If you do require assistance in obtaining a visa then you may be able to apply through Explore's recommended visa service in the UK, Travcour. See www.travcour.com to download the relevant visa application for your trip, if applicable (UK citizens only), along with details of how to apply for your visa through Travcour. The Team at Travcour will be happy to answer specific questions relating to visa applications, please call them directly on 0208 5431846.

It is your responsibility to ensure that you are in possession of a full passport, with the correct validity for your chosen destination.

# **Booking conditions**

Before booking your Explore trip, please ensure that you read both our Essential Information and Booking Conditions.

#### **Transfers**

Find out more about Trip Transfer Terms and Conditions before you book.

#### Booking a land only package with Explore

Customers who have chosen to book on the 'Land Only' arrangements of our tour, please ensure that you have checked your tour specific 'Joining Instructions' prior to booking your own travel arrangements. Your joining instructions can be found below in the dates and prices information.

You may also be eligible for the Free Explore Transfer.

#### Joining Tour Abroad

Customers booked on the 'Land Only' arrangements will now receive a Free Transfer, provided you arrive and depart on the tour only itinerary start and end dates. The complimentary transfers will be arranged from the Explore designated airport or train station to your trips joining point, and then back from the ending point to the designated airport or train station. Generally the airport or station that Explore have selected will be the one that is closest to the town or city where the trip starts, or the one nearest to the joining point. It will be either an airport or train station but not both.

The exception to this rule is customers who are booked on a tour where the joining and ending point is at the designated airport or train station.

Free transfers are not available for Self-Guided, Polar, Tailormade or Tours for Churches customers. If you are not eligible for the Free Transfer then you will need to make your own way through to the joining and ending point. On a majority of our tours Explore will be able to provide a private transfer at an additional cost. Please ask for a quote at the time of booking.

For more information regarding the Explore Free Transfer click here

### Insurance

It is a condition of booking with Explore that you have adequate valid travel insurance. It is your responsibility to arrange appropriate travel insurance and ensure you have read and understood the full terms and conditions of your travel insurance policy to ensure that you are covered for all activities you

intend to undertake whilst on the tour, including all optional activities. Your Insurance Policy must fully cover you for medical expenses and emergency repatriation to your home country. Please ensure your policy includes medical emergency helicopter evacuation in the event of illness or injury and covers the entire duration of your holiday. If you are trekking at altitude please ensure that there is no upper altitude limit which may limit or exclude cover for your trip. The cost of many of our Polar Voyages will exceed the capped amount covered by standard insurance premiums and you will be required to pay an additional premium to cover the full value of your trip. Please ensure that you are covered for the full amount of your holiday cost, as insufficient cover could invalidate a claim under the policy. Medical and repatriation insurance cover is not mandatory for UK residents who are travelling on trips within the United Kingdom.

Read more information about what travel insurance is required.

# Flight information

Explore offers a wide range of flexible flying options to make joining and leaving our trips easy. Read more about them here.

#### **Flight Information**

You are able to book this tour on a 'land only' basis or as a 'flight inclusive' package. Your flight inclusive package will be fully protected by the Civil Aviation Authority (CAA) ATOL protection scheme.

#### Booking a flight inclusive package with Explore

We have a good selection of flights not only from London but from many regional airports around the UK allowing us to compare fares between scheduled carriers as well as low cost and charter airlines. Our dedicated flights team will match the best flight options to your arrival and departure airport.

On our website we display a UK flight inclusive package guide price which is generally based on a London departure. To avoid paying supplements or to secure your preferred flight option, we recommend booking as early as possible, especially for peak travel dates.

### Maximum altitude (m)


1800

#### Jordan

#### **Vaccinations**

Nothing compulsory, but we recommend protection against malaria, typhoid, tetanus infectious hepatitis and polio. Consult your travel clinic for latest advice on different prophylaxis available against malaria. Please check the latest requirements with your travel clinic or doctor prior to departure. The above is not an exhaustive list. Further information regarding vaccinations and travel health advice can be found by following the NHS and NaTHNaC links at Explore Travel Health and from your local healthcare provider. Visa and vaccination requirements are subject to change and should be confirmed by you before travelling.

#### **Walking and Trekking information**



# Walking grade

Moderate

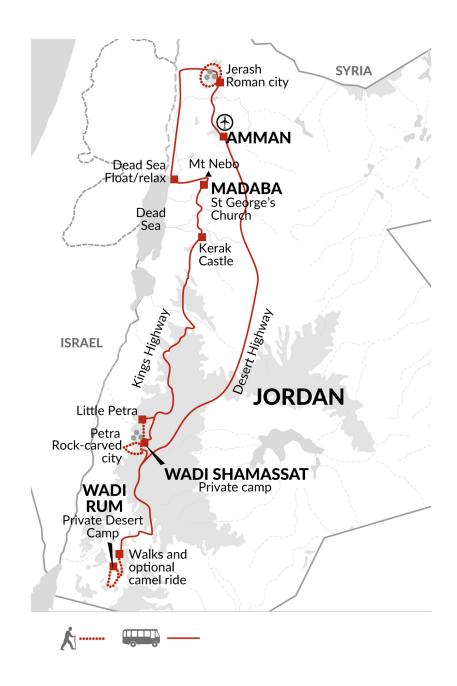
### Trek details

Walks on 4 days for between 2 to 7 hours along desert trails, in soft sand and on rocky mountain paths.

# Max walking altitude (m)

1800

#### **Additional Information**



# **Reviews**









AIRPORT TRANSFERS